HORSE RACING AUDIT

REMINGTON PARK MIXED BREED RACE MEETING

March 2, 2012 through May 28, 2012





Oklahoma State Auditor & Inspector Gary A. Jones, CPA, CFE OKLAHOMA HORSE RACING COMMISSION
STATISTICAL REPORT OF OPERATIONS
REMINGTON PARK – MIXED BREED RACE MEETING
MARCH 2, 2012 THROUGH MAY 28, 2012

This publication, issued by the Oklahoma State Auditor and Inspector's Office as authorized by 74 O.S. § 212, has not been printed, but is available on the agency's website (www.sai.ok.gov) and in the Oklahoma Department of Libraries Publications Clearinghouse Digital Collection, pursuant to 74 O.S. § 3105.B.

.

Oklahoma State Auditor & Inspector

2300 N. Lincoln Blvd. • State Capitol, Room 100 • Oklahoma City, OK 73105 • Phone: 405.521.3495 • Fax: 405.521.3426

July 16, 2012

TO THE MEMBERS OF THE OKLAHOMA HORSE RACING COMMISSION

Transmitted herewith is the Statistical Report of Operations for Remington Park – Mixed Breed Race Meeting March 2, 2012 through May 28, 2012.

The goal of the State Auditor and Inspector is to promote accountability and fiscal integrity in the state and local government. Maintaining our independence as we provide this service to the taxpayers of Oklahoma is of the utmost importance.

We wish to take this opportunity to express our appreciation for the assistance and cooperation extended to our office during our engagement.

Sincerely,

GARY A. JONES, CPA, CFE

OKLAHOMA STATE AUDITOR & INSPECTOR

OKLAHOMA HORSE RACING COMMISSION STATISTICAL REPORT OF OPERATIONS WILL ROGERS DOWNS – THOROUGHBRED RACE MEETING MARCH 2, 2012 THROUGH MAY 28, 2012

TABLE OF CONTENTS

	Page
STATE AUDITOR AND INSPECTOR LETTER	ii
INTRODUCTORY COMMENTS	iii
DISTRIBUTION SUMMARY OF NET WAGERED	2
DISTRIBUTION SUMMARY OF NET WAGERED - LIVE DAYS	3
DISTRIBUTION SUMMARY OF NET WAGERED - SIMULCAST DAYS	4
DISTRIBUTION SUMMARY OF NET WAGERED - GUEST FACILITIES	5
NET WAGERED BY POOL	6
NET WAGERED BY BREED	7
NUMBER OF RACES BY BREED	8
OTHER STATISTICAL INFORMATION	9
PRIOR YEAR COMPARISON OF DISTRIBUTION SUMMARY OF NET WAGERED	10
PRIOR YEAR COMPARISON OF NET WAGERED BY POOL	11
PRIOR YEAR COMPARISON OF NET WAGERED BY BREED	12
PRIOR YEAR COMPARISON OF NUMBER OF RACES BY BREED	13
PRIOR YEAR COMPARISON OF OTHER STATISTICAL INFORMATION	14
ENDNOTES	15
APPENDIX	16

2300 N. Lincoln Blvd. • State Capitol, Room 100 • Oklahoma City, OK 73105 • Phone: 405.521.3495 • Fax: 405.521.3426

TO THE MEMBERS OF THE OKLAHOMA HORSE RACING COMMISSION

We compiled the information presented in this report from the statistical data obtained from the American Tote Company located at Remington Park during the Mixed Breed Race Meeting for March 2, 2012 through May 28, 2012.

We were not engaged to perform an audit in accordance with generally accepted auditing standards, the objective of which would be the expression of an opinion on specified elements or accounts. Accordingly, we do not express such an opinion. This report relates only to the procedures specified above and does not extend to any financial statements of the racetracks taken as a whole.

In planning and performing these procedures, we considered the internal control structure of the pari-mutuel departments; however, our procedures were substantially less in scope than the procedures we would have applied if we had been engaged to express an opinion on the internal control. Accordingly, we do not express an opinion on their internal control structure.

Sincerely,

GARY A. JONES, CPA, CFE

OKLAHOMA STATE AUDITOR & INSPECTOR

July 16, 2012

INTRODUCTORY COMMENTS

Statistical data and information contained herein are for presentation purposes only. Summations may differ due to rounding.

Statistical data compiled for this report is presented as a summary of wagers (handle), distribution of fees, commissions, and purses for each race meeting by association or fair. This compilation of statistical data does not purport to replace any association or independent auditor's end-of-meet conclusions.

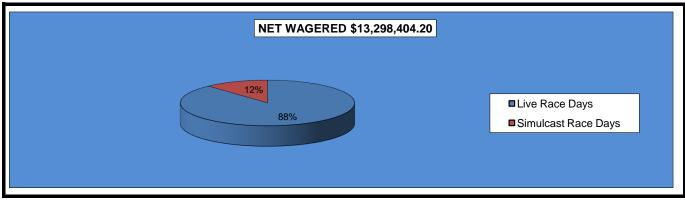
Data contained in this report was compiled from the American Tote Company located at Remington Park.

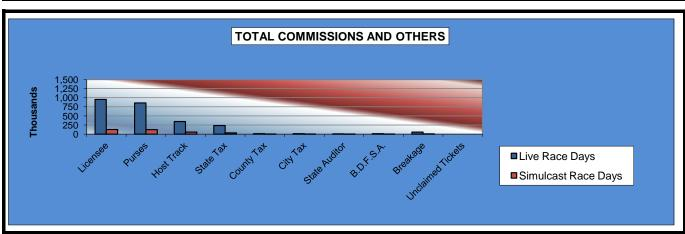
Reference notes behind titles (See Note) indicate clarifying data in the Endnotes of this report.

A glossary of report terms, titles, and headings can be found in the Appendix.

OKLAHOMA HORSE RACING COMMISSION STATISTICAL REPORT OF OPERATIONS REMINGTON PARK MIXED BREED RACE MEET DISTRIBUTION SUMMARY OF NET WAGERED MARCH 2, 2012 THROUGH MAY 28, 2012

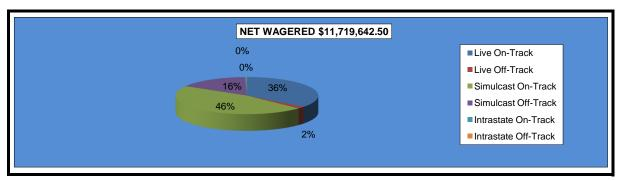
	Live Days	Simulcast Days	Total	Guest Facilities (See Note 1)	Grand Total
NET WAGERED	\$11,719,642.50	\$1,578,761.70	\$13,298,404.20	\$13,285,499.90	\$26,583,904.10
COMMISSIONS:					
Licensee	950,967.92	126,759.23	1,077,727.15	218,417.29	1,296,144.44
Purses	853,673.10	120,894.29	974,567.39	157,697.19	1,132,264.58
Host Track	344,598.20	57,060.21	401,658.41	0.00	401,658.41
State Tax	234,099.69	31,575.23	265,674.92	37.830.44	303,505.36
County Tax (See Note 4)	9,396.15	2,774.10	12,170.25	0.00	12,170.25
City Tax (See Note 4)	9,396.15	2,774.10	12,170.25	0.00	12,170.25
State Auditor	7,517.56	1,487.17	9,004.73	0.00	9,004.73
Breeding Development Fund	,	•	,		•
Special Account (B.D.F.S.A.)	11,585.86	267.98	11,853.84	6,476.31	18,330.15
OTHERS:					
Breakage	56,420.73	5,286.39	61,707.12	0.00	61,707.12
Unclaimed Tickets (See Note 3)	0.00	0.00	0.00	0.00	0.00
TOTAL COMMISSIONS AND OTHERS:	\$2,477,655.36	\$348,878.70	\$2,826,534.06	\$420,421.23	\$3,246,955.29
NET PAID TO THE PUBLIC	\$9,241,987.14	\$1,229,883.00	\$10,471,870.14		

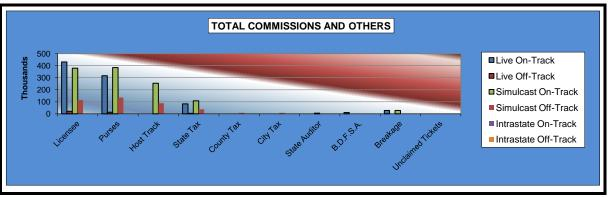




OKLAHOMA HORSE RACING COMMISSION STATISTICAL REPORT OF OPERATIONS REMINGTON PARK MIXED BREED RACE MEET DISTRIBUTION SUMMARY OF NET WAGERED-LIVE DAYS MARCH 2, 2012 THROUGH MAY 28, 2012

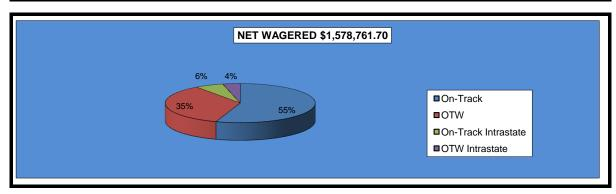
			Live Da	ays			
	Live)	Simu	lcast	Intras	tate	Grand
	On-Track	OTW	On-Track	OTW	On-Track	OTW	Total
NET WAGERED	\$4,159,089.80	\$196,026.30	\$5,429,520.40	\$1,877,348.30	\$42,999.00	\$14,658.70	\$11,719,642.50
COMMISSIONS:							
Licensee	430,475.06	21,503.08	379,313.92	114,949.64	3,682.22	1,044.00	950,967.92
Purses	316,624.61	13,824.47	384,053.70	135,444.34	2,666.08	1,059.90	853,673.10
Host Track	0.00	0.00	254,322.87	87,969.02	1,719.96	586.35	344,598.20
State Tax	83,181.80	3,920.53	108,590.41	37,546.97	859.98	0.00	234,099.69
County Tax	0.00	882.12	0.00	8,448.07	0.00	65.96	9,396.15
City Tax	0.00	882.12	0.00	8,448.07	0.00	65.96	9,396.15
State Auditor	0.00	196.03	5,429.52	1,877.35	0.00	14.66	7,517.56
Breeding Development Fund							
Special Account (B.D.F.S.A.)	11,489.49	0.00	0.00	0.00	96.37	0.00	11,585.86
OTHERS:							
Breakage	27,966.26	0.00	28,152.19	0.00	302.28	0.00	56,420.73
Unclaimed Tickets	0.00	0.00	0.00	0.00	0.00	0.00	0.00
TOTAL COMMISSIONS							
AND OTHERS:	\$869,737.22	\$41,208.35	\$1,159,862.61	\$394,683.46	\$9,326.89	\$2,836.83	\$2,477,655.36
NET PAID TO THE PUBLIC	\$3,289,352.58	\$154,817.95	\$4,269,657.79	\$1,482,664.84	\$33,672.11	\$11,821.87	\$9,241,987.14

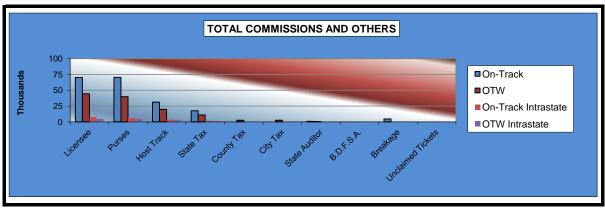




OKLAHOMA HORSE RACING COMMISSION STATISTICAL REPORT OF OPERATIONS REMINGTON PARK MIXED BREED RACE MEET DISTRIBUTION SUMMARY OF NET WAGERED-SIMULCAST DAYS MARCH 2, 2012 THROUGH MAY 28, 2012

		Simulcas	t Days		
	Simulcas		Intrastat	e	Grand
	On-Track	OTW	On-Track	OTW	Total
NET WAGERED	\$870,702.30	\$549,931.40	\$91,592.80	\$66,535.20	\$1,578,761.70
COMMISSIONS:					
Licensee	70,000.79	44,245.95	7,740.88	4,771.61	126,759.23
Purses	70,218.48	39,766.65	6,102.85	4,806.31	120,894.29
Host Track	31,095.39	19,639.70	3,663.71	2,661.41	57,060.21
State Tax	17,414.05	10,998.63	1,831.86	1,330.70	31,575.23
County Tax	0.00	2,474.69	0.00	299.41	2,774.10
City Tax	0.00	2,474.69	0.00	299.41	2,774.10
State Auditor	870.70	549.93	0.00	66.54	1,487.17
Breeding Development Fund					
Special Account (B.D.F.S.A.)	0.00	0.00	267.98	0.00	267.98
OTHERS:					
Breakage	4,691.06	0.00	595.33	0.00	5,286.39
Unclaimed Tickets	0.00	0.00	0.00	0.00	0.00
TOTAL COMMISSIONS					
AND OTHERS:	\$194,290.47	\$120,150.24	\$20,202.61	\$14,235.38	\$348,878.70
NET PAID TO THE PUBLIC	\$676,411.83	\$429,781.16	\$71,390.19	\$52,299.82	\$1,229,883.00

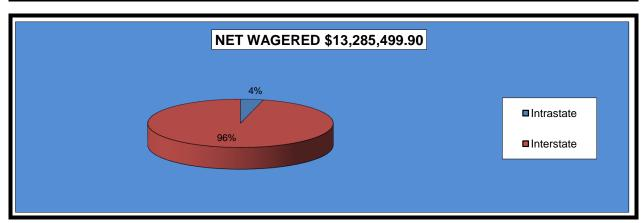


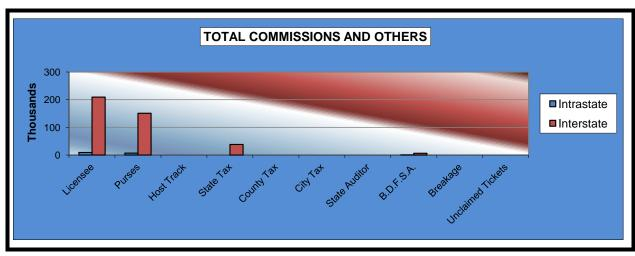


OKLAHOMA HORSE RACING COMMISSION STATISTICAL REPORT OF OPERATIONS REMINGTON PARK MIXED BREED RACE MEET **DISTRIBUTION SUMMARY OF NET WAGERED-GUEST FACILITIES**

MARCH 2, 2012 THROUGH MAY 28, 201	2
-----------------------------------	---

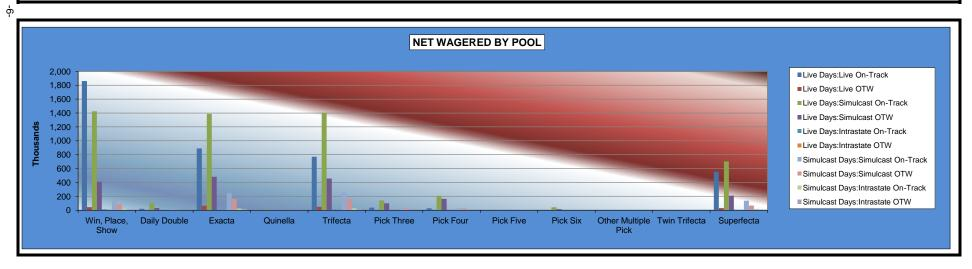
	Guest F		Grand
	Intrastate	Interstate	Total
NET WAGERED	\$529,218.10	\$12,756,281.80	\$13,285,499.90
COMMISSIONS:			
Licensee	9,022.64	209,394.65	218,417.29
Purses	6,573.23	151,123.96	157,697.19
Host Track	0.00	0.00	0.00
State Tax	0.00	37,830.44	37,830.44
County Tax	0.00	0.00	0.00
City Tax	0.00	0.00	0.00
State Auditor	0.00	0.00	0.00
Breeding Development Fund			
Special Account (B.D.F.S.A.)	280.67	6,195.64	6,476.31
OTHERS:			
Breakage	0.00	0.00	0.00
Unclaimed Tickets	0.00	0.00	0.00
TOTAL COMMISSIONS			
AND OTHERS:	\$15,876.54	\$404,544.69	\$420,421.23





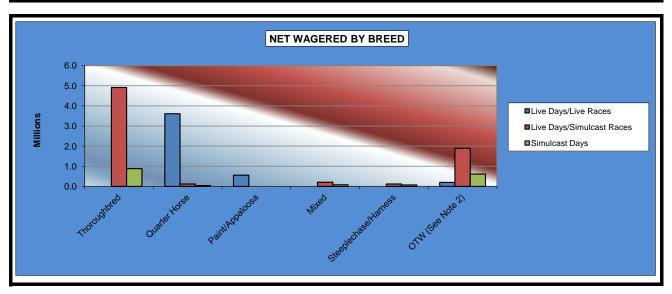
OKLAHOMA HORSE RACING COMMISSION STATISTICAL REPORT OF OPERATIONS REMINGTON PARK MIXED BREED RACE MEET NET WAGERED BY POOL MARCH 2, 2012 THROUGH MAY 28, 2012

			Live Da	ays			Simulcast Days						
	Live Ra	ices	Simulcas	t Races	Intras	tate	Simulcast	Races	Intrast	tate	Tot	al	Grand
	On-Track	OTW	On-Track	OTW	On-Track	OTW	On-Track	OTW	On-Track	OTW	On-Track	OTW	Total
Win, Place, Show	\$1,861,192.00	\$43,542.00	\$1,423,623.00	\$411,564.00	\$14,151.00	\$3,598.00	\$164,506.00	\$93,361.00	\$21,121.00	\$14,317.00	\$3,484,593.00	\$566,382.00	\$4,050,975.00
Daily Double	21,669.00	1,045.00	104,555.00	32,561.00	381.00	263.00	12,251.00	7,502.00	1,039.00	630.00	139,895.00	42,001.00	181,896.00
Exacta	889,437.00	65,449.00	1,388,702.00	482,847.00	10,113.00	3,174.00	248,821.00	160,801.00	25,136.00	20,481.00	2,562,209.00	732,752.00	3,294,961.00
Quinella	0.00	0.00	15,036.00	1,864.00	814.00	88.00	1,989.00	749.00	1,953.00	678.00	19,792.00	3,379.00	23,171.00
Trifecta	769,123.00	49,205.00	1,403,440.00	455,699.00	7,279.50	2,587.50	256,485.00	162,028.00	27,087.50	20,440.50	2,463,415.00	689,960.00	3,153,375.00
Pick Three	36,818.00	2,495.00	140,989.00	99,528.00	56.00	131.00	20,478.00	25,898.00	537.00	830.00	198,878.00	128,882.00	327,760.00
Pick Four	27,060.00	2,876.70	207,335.00	164,938.00	54.00	42.00	26,710.00	29,144.00	485.00	1,141.00	261,644.00	198,141.70	459,785.70
Pick Five	0.00	0.00	0.00	0.00	0.00	0.00	0.00	0.00	0.00	0.00	0.00	0.00	0.00
Pick Six	0.00	0.00	41,995.00	17,670.00	0.00	0.00	3,413.00	3,006.00	0.00	0.00	45,408.00	20,676.00	66,084.00
Other Multiple Pick	0.00	0.00	254.00	6.00	0.00	0.00	0.00	0.00	0.00	0.00	254.00	6.00	260.00
Twin Trifecta	0.00	0.00	0.00	0.00	0.00	0.00	0.00	0.00	0.00	0.00	0.00	0.00	0.00
Superfecta	553,790.80	31,413.60	703,591.40	210,671.30	5,825.70	2,028.00	136,049.30	67,442.40	18,559.10	10,764.90	1,417,816.30	322,320.20	1,740,136.50
					·	·				·			
NET WAGERED	\$4,159,089.80	\$196,026.30	\$5,429,520.40	\$1,877,348.30	\$38,674.20	\$11,911.50	\$870,702.30	\$549,931.40	\$95,917.60	\$69,282.40	\$10,593,904.30	\$2,704,499.90	\$13,298,404.20



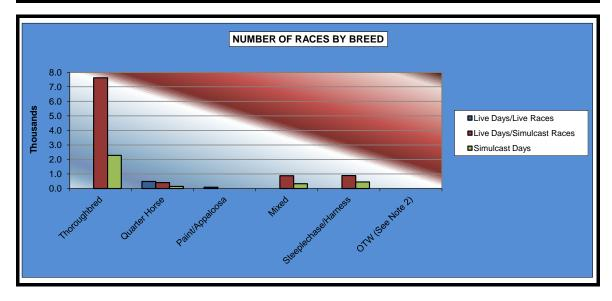
OKLAHOMA HORSE RACING COMMISSION STATISTICAL REPORT OF OPERATIONS REMINGTON PARK MIXED BREED RACE MEET NET WAGERED BY BREED MARCH 2, 2012 THROUGH MAY 28, 2012

	Live Da	avs		Total	Total	
	Live Simulcast Races Races		Simulcast Days	Live Races	Simulcast Races	Grand Total
Thoroughbred	\$0.00	\$4,907,461.60	\$883,703.60	\$0.00	\$5,791,165.20	\$5,791,165.20
Quarter Horse	3,605,074.02	123,070.20	42,340.50	3,605,074.02	165,410.70	3,770,484.72
Paint/Appaloosa	554,015.78	0.00	0.00	554,015.78	0.00	554,015.78
Mixed	0.00	209,632.00	78,113.20	0.00	287,745.20	287,745.20
Steeplechase/Harness	0.00	119,075.20	71,418.20	0.00	190,493.40	190,493.40
OTW (See Note 2)	196,026.30	1,892,007.00	616,466.60	196,026.30	2,508,473.60	2,704,499.90
		<u> </u>	_	<u> </u>		
NET WAGERED	\$4,355,116.10	\$7,251,246.00	\$1,692,042.10	\$4,355,116.10	\$8,943,288.10	\$13,298,404.20



OKLAHOMA HORSE RACING COMMISSION STATISTICAL REPORT OF OPERATIONS REMINGTON PARK MIXED BREED RACE MEET NUMBER OF RACES BY BREED MARCH 2, 2012 THROUGH MAY 28, 2012

	Live Races	e Days Simulcast Races	Simulcast Days	Total Live Races	Total Simulcast Races	Grand Total
			23,70		130000	
Thoroughbred	0	7,624	2,284	0	9,908	9,908
Quarter Horse	482	411	144	482	555	1,037
Paint/Appaloosa	82	0	0	82	0	82
Mixed	0	884	327	0	1,211	1,211
Steeplechase/Harness	0	886	451	0	1,337	1,337
OTW (See Note 2)	0	0	0	0	0	0
Number of Races	564	9,805	3,206	564	13,011	13,575

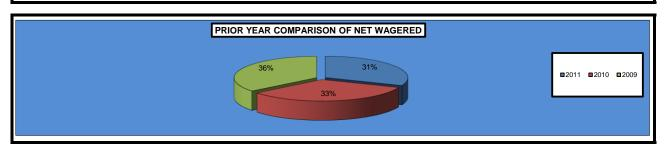


OKLAHOMA HORSE RACING COMMISSION STATISTICAL REPORT OF OPERATIONS REMINGTON PARK MIXED BREED RACE MEET OTHER STATISTICAL INFORMATION MARCH 2, 2012 THROUGH MAY 28, 2012

	Live Days (See Note 5)	Simulcast Days (See Note 5)	Race Meeting Totals/Averages
Net Wagered	\$11,719,642.50	\$1,578,761.70	\$13,298,404.20
Number of Race Days	50	38	88
Average Daily Handle	234,392.85	41,546.36	151,118.23
LIVE RACES			
Average Wagered Per Race:	0.00	0.00	0.00
Thoroughbred Quarter Horse	0.00 7,479.41	0.00 0.00	0.00 7,479.41
Paint/Appaloosa	6,756.29	0.00	6,756.29
Mixed	0.00	0.00	0.00
Steeplechase/Harness	0.00	0.00	0.00
OTW	347.56	0.00	347.56
Average Races Per Day			
Thoroughbred	0.00	0.00	0.00
Quarter Horse	9.64	0.00	9.64
Paint/Appaloosa	1.64	0.00	1.64
Mixed	0.00	0.00	0.00
Steeplechase/Harness	0.00	0.00	0.00
OTW	11.28	0.00	11.28
SIMULCAST RACES Average Wagered Per Race:			
Thoroughbred	643.69	386.91	584.49
Quarter Horse	299.44	294.03	298.04
Paint/Appaloosa	0.00	0.00	0.00
Mixed	237.14	238.88	237.61
Steeplechase/Harness	134.40	158.36	142.48
отw	192.96	192.29	192.80
Average Races Per Day			
Thoroughbred	152.48	60.11	112.59
Quarter Horse	8.22	3.79	6.31
Paint/Appaloosa	0.00	0.00	0.00
Mixed	17.68	8.61	13.76
Steeplechase/Harness OTW	17.72 196.10	11.87 84.37	15.19 147.85
Federal Income Tax Withheld	\$0.00	\$0.00	\$0.00
State Income Tax Withheld	\$0.00	\$0.00	\$0.00

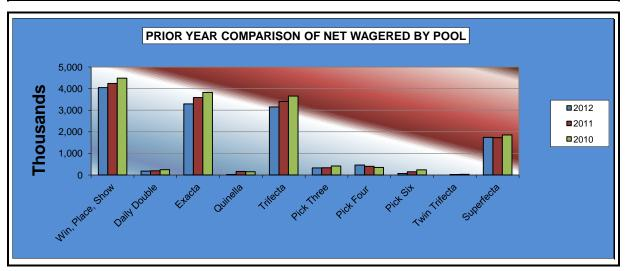
OKLAHOMA HORSE RACING COMMISSION STATISTICAL REPORT OF OPERATIONS REMINGTON PARK MIXED BREED RACE MEET PRIOR YEAR COMPARISON - DISTRIBUTION SUMMARY OF NET WAGERED MARCH 2, 2012 THROUGH MAY 28, 2012

	2012	2011	2010	2011 to 2012 Increase (Decrease)	% Change	2010 to 2011 increase (Decrease)	% Change
NET WAGERED	\$13,298,404.20	\$14,232,639.15	\$15,262,943.85	(\$934,234.95)	-6.56%	(\$1,030,304.70)	-6.75%
COMMISSIONS:							
Licensee	1,296,144.44	1,406,243.94	1,474,046.61	(110,099.50)	-7.83%	(67,802.67)	-4.60%
Purses	1,132,264.58	1,220,594.53	1,302,099.34	(88,329.95)	-7.24%	(81,504.81)	-6.26%
Host Track	401,658.41	438,646.72	434,970.65	(36,988.31)	-8.43%	3,676.07	0.85%
State Tax	303,505.36	326,284.98	346,790.98	(22,779.62)	-6.98%	(20,506.00)	-5.91%
County Tax (See Note 4)	12,170.25	13,809.47	26,613.65	(1,639.22)	-11.87%	(12,804.18)	-48.11%
City Tax (See Note 4)	12,170.25	13,809.47	26,613.65	(1,639.22)	-11.87%	(12,804.18)	-48.11%
State Auditor Breeding Development Fund	9,004.73	9,820.52	11,661.79	(815.79)	-8.31%	(1,841.27)	-15.79%
Special Account	18,330.15	19,940.99	18,691.58	(1,610.84)	-8.08%	1,249.41	6.68%
OTHERS:							
Breakage	61,707.12	65,377.34	71,637.07	(3,670.22)	-5.61%	(6,259.73)	-8.74%
Unclaimed Tickets	0.00	0.00	0.00	0.00	0.00%	0.00	0.00%
TOTAL COMMISSIONS AND							
OTHERS	\$3,246,955.29	\$3,514,527.96	\$3,713,125.32	(\$267,572.67)	-7.61%	(\$198,597.36)	-5.35%
TOTAL COMMISSIONS RECEIVED FROM GUEST							
FACILITIES	\$420,421.23	\$460,108.66	\$465,691.78	(\$39,687.43)	-8.63%	(\$5,583.12)	-1.20%
NET PAID TO THE PUBLIC	\$10,471,870.14	\$11,178,219.85	\$12,015,510.31	(\$706,349.71)	-6.32%	(\$837,290.46)	-6.97%



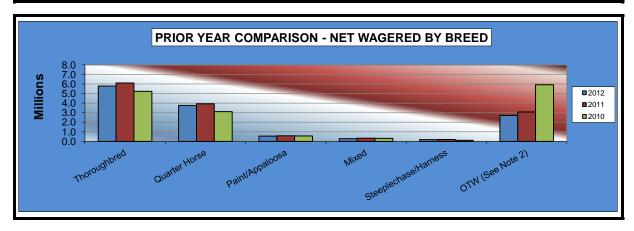
OKLAHOMA HORSE RACING COMMISSION STATISTICAL REPORT OF OPERATIONS REMINGTON PARK MIXED BREED RACE MEET PRIOR YEAR COMPARISON - NET WAGERED BY POOL MARCH 2, 2012 THROUGH MAY 28, 2012

	2012	2011	2010	2011 to 2012 Increase (Decrease)	% Change	2010 to 2011 increase (Decrease)	% Change
Win, Place, Show	\$4,050,975.00	\$4,239,957.00	\$4,486,209.00	(188,982.00)	-4.46%	(\$246,252.00)	-5.49%
Daily Double	181,896.00	197,132.00	247,892.00	(15,236.00)	-7.73%	(50,760.00)	-20.48%
Exacta	3,294,961.00	3,585,365.00	3,825,476.00	(290,404.00)	-8.10%	(240,111.00)	-6.28%
Quinella	23,171.00	163,821.50	151,697.00	(140,650.50)	-85.86%	12,124.50	7.99%
Trifecta	3,153,375.00	3,400,801.00	3,653,494.00	(247,426.00)	-7.28%	(252,693.00)	-6.92%
Pick Three	327,760.00	338,769.00	416,779.00	(11,009.00)	-3.25%	(78,010.00)	-18.72%
Pick Four	459,785.70	402,040.10	352,221.00	57,745.60	14.36%	49,819.10	14.14%
Pick Five	0.00	0.00	0.00	0.00	0.00%	0.00	0.00%
Pick Six	66,084.00	147,822.00	238,680.95	(81,738.00)	-55.29%	(90,858.95)	-38.07%
Other Multiple Pick	0.00	1,027.00	0.00	(1,027.00)	-100.00%	1,027.00	100.00%
Twin Trifecta	0.00	24,165.30	32,416.80	(24,165.30)	-100.00%	(8,251.50)	-25.45%
Superfecta	1,740,136.50	1,731,739.20	1,858,078.10	8,397.30	0.48%	(126,338.90)	-6.80%
NET WAGERED	\$13,298,144.20	\$14,232,639.10	\$15,262,943.85	(\$934,495)	-6.57%	(\$1,030,304.75)	-6.75%



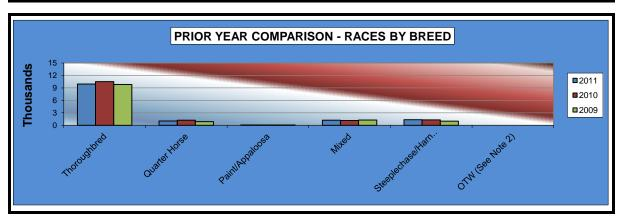
OKLAHOMA HORSE RACING COMMISSION STATISTICAL REPORT OF OPERATIONS REMINGTON PARK MIXED BREED RACE MEET PRIOR YEAR COMPARISON - NET WAGERED BY BREED MARCH 2, 2012 THROUGH MAY 28, 2012

	2012	2011	2010	2011 to 2012 Increase (Decrease)	% Change	2010 to 2011 increase (Decrease)	% Change
Thoroughbred	\$5,791,165.20	\$6,100,308.70	\$5,240,943.60	(\$309,143.50)	-5.07%	859,365.10	16.40%
Quarter Horse	3,770,484.72	3,933,308.01	3,104,148.60	(162,823.29)	-4.14%	829,159.41	26.71%
Paint/Appaloosa	554,015.78	589,188.59	562,437.60	(35,172.81)	-5.97%	26,750.99	4.76%
Mixed	287,745.20	342,336.30	317,030.70	(54,591.10)	-15.95%	25,305.60	7.98%
Steeplechase/Harness	190,493.40	198,726.30	124,240.00	(8,232.90)	-4.14%	74,486.30	59.95%
OTW (See Note 2)	2,704,499.90	3,068,771.20	5,914,143.35	(364,271.30)	-11.87%	(2,845,372.15)	-48.11%
				•		-	
NET WAGERED	\$13,298,404.20	\$14,232,639.10	\$15,262,943.85	(\$934,234.90)	-6.56%	(\$1,030,304.75)	-6.75%



OKLAHOMA HORSE RACING COMMISSION STATISTICAL REPORT OF OPERATIONS REMINGTON PARK MIXED BREED RACE MEET PRIOR YEAR COMPARISON - NUMBER OF RACES BY BREED MARCH 2, 2012 THROUGH MAY 28, 2012

	2012	2011	2010	2011 to 2012 Increase (Decrease)	% Change	2010 to 2011 increase (Decrease)	% Change
Thoroughbred	9,908	10,501	9,805	(593)	-5.65%	696	7.10%
Quarter Horse	1,037	1,237	873	(200)	-16.17%	364	41.70%
Paint/Appaloosa	82	79	80	3	0.04	(1)	-1.25%
Mixed	1,211	1,145	1,270	66	0.06	(125)	-9.84%
Steeplechase/Harness	1,337	1,292	986	45	3.48%	306	31.03%
OTW (See Note 2)	0	0	0	0	0.00%	0	0.00%
Number of Races	13,575	14,254	13,014	(679)	-4.76%	1,240	9.53%



OKLAHOMA HORSE RACING COMMISSION STATISTICAL REPORT OF OPERATIONS REMINGTON PARK MIXED BREED RACE MEET PRIOR YEAR COMPARISON - STATISTICAL INFORMATION MARCH 2, 2012 THROUGH MAY 28, 2012

	2012	2011	2010	2011 to 2012 Increase (Decrease)	% Change	2010 to 2011 increase (Decrease)	% Change
Net Wagered	\$13,298,404.20	\$14,232,639.15	\$15,262,943.85	(\$934,234.95)	-6.56%	(\$1,030,304.70)	-6.75%
Number of Race Days	88	88	88	0	0.00%	0	0.00%
Number of Live Days	50	50	50	0	0.00%	0	0.00%
Average Daily Handle	\$151,118.23	\$161,734.54	\$173,442.54	(\$10,616.31)	-6.56%	(\$11,708.00)	-6.75%
LIVE RACES Average Wagered Per Race: Thoroughbred	0.00	0.00	0.00	0.00	0.00%		0.00%
Quarter Horse	7,479.41 6.756.29	7,400.55	6,950.71	78.86	0.00%		6.47%
Paint/Appaloosa Mixed	0,756.29	7,458.08 0.00	7,030.47 0.00	(701.79) 0.00	-9.41% 0.00%		6.08% 0.00%
Steeplechase/Harness	0.00	0.00	0.00	0.00	0.00%		0.00%
OTW	347.56	362.14	715.40	(14.58)	-4.03%	(353.26)	-49.38%
Average Races Per Day	0.00	0.00	0.00	0.00	0.000/	0.00	0.000/
Thoroughbred Quarter Horse	0.00 9.64	0.00 9.88	0.00 8.65	0.00	0.00% -2.43%		0.00% 14.22%
Paint/Appaloosa	1.64	1.58	1.63	(0.24) 0.06	3.80%		-3.07%
Mixed	0.00	0.00	0.00	0.00	0.00%	· · · · · · · · · · · · · · · · · · ·	0.00%
Steeplechase/Harness	0.00	0.00	0.00	0.00	0.00%		0.00%
отw	9.16	11.46	10.29	(2.30)	-20.07%	1.17	11.37%
SIMULCAST RACES Average Wagered Per Race:							
Thoroughbred	584.49	580.93	534.52	3.56	0.61%		8.68%
Quarter Horse Paint/Appaloosa	298.04 0.00	373.40 0.00	349.77 0.00	(75.36) 0.00	-20.18% 0.00%		6.76% 0.00%
Mixed	237.61	298.98	249.63	(61.37)	-20.53%		19.77%
Steeplechase/Harness	142.48	153.81	126.00	(11.33)	-7.37%		22.07%
OTW	192.80	209.14	443.93	(16.34)	-7.81%		-52.89%
Average Races Per Day							
Thoroughbred	112.59	119.33	111.42	(6.74)	-5.65%		7.10%
Quarter Horse	6.31	8.44	5.10	(2.13)			65.49% 0.00%
Paint/Appaloosa Mixed	0.00 13.76	0.00 13.01	0.00 14.43	0.00 0.75	0.00% 5.76%	0.00 (1.42)	0.00% -9.84%
Steeplechase/Harness	15.76	14.68	11.20	0.75	3.47%	· · · · · · · · · · · · · · · · · · ·	31.07%
OTW	147.85	155.47	142.16	(7.62)	0.00%		9.36%
Federal Income Tax Withheld	0.00	\$33,774.00	\$34,202.00	(33,774.00)	-100.00%	(\$428.00)	-1.25%
State Income Tax Withheld	0.00	\$7,626.00	\$7,723.00	(7,626.00)	<u>-100.00</u> %	(\$97.00)	-1.26%

ENDNOTES

NOTE 1

Handle for guest facilities are not considered a part of the total net wagered. Intrastate guest commissions are also reported as a Host payment from another in-state racing facility.

Note 2

Wagers and number of races placed at OTW sites are not available by breed at this time.

NOTE 3

2012 unclaimed tickets will be reported in the year-end report for all tracks.

NOTE 4

City and County tax amounts represent both live and simulcast races.

NOTE 5

Race day number totals and net wagered dollars are a compilation of on-track and OTW amounts. Therefore, care must be taken when interpreting and analyzing averages.

(TERMS, HEADINGS, AND TITLES)

APPALOOSA HORSE RACING The form of horse racing in which each participating horse is an Appaloosa registered with the Appaloosa Horse Club or any successor organization and mounted by a Jockey.

ARABIAN HORSE RACING The form of horse racing in which each participating horse is an Arabian registered with the Arabian Horse Club Registry of America and approved by the Arabian Horse Racing Association of America or any successor organization, mounted by a Jockey, and engaged in races on the flat over a distance of not less than one-quarter (1/4) mile or more than four (4) miles.

ATTENDANCE Number of people at licensed Oklahoma wagering sites as reported by individual associations or fairs.

BREEDING DEVELOPMENT FUND SPECIAL ACCOUNT (B.D.F.S.A.) All monies received by the Commission for deposit in the fund as revenue received from commissions on exotic wagering as determined by Oklahoma Statutes.

BREAKAGE The odd cents by which the amount payable on each dollar wagered exceeds a multiple of ten cents.

COMMISSIONS Takeout or monies withheld from pari-mutuel wagering as prescribed by Oklahoma Statutes.

EXOTIC POOLS Means the total wagers under the pari-mutuel system on the finishing position of two or more horses on one race or on the finishing position on one or more horses for two or more races.

GUEST FACILITY An association authorized by the Commission to offer, sell, cash, redeem, or exchange pari-mutuel tickets on races being run at a host association.

HOST TRACK An association conducting a licensed pari-mutuel meeting from which authorized contests or entire performances are simulcast.

INTERSTATE Refers to between states, i.e. Wagering conducted by a betting system outside the State of Oklahoma on the results of one or more races running at an Oklahoma host association.

(TERMS, HEADINGS, AND TITLES)

INTRASTATE Refers to within the State, i.e. the exchange of live racing programs between any Oklahoma racing associations for the purpose of wagering.

LICENSEE A pari-mutuel organization granted a license by the Oklahoma Horse Racing Commission to conduct pari-mutuel racing.

LOCAL TAX (CITY/COUNTY) Additional takeout designated for distribution to local municipalities. Local municipalities receive a distribution of total monies wagered at an off-track wagering facility as designated by law.

NET PAID TO PUBLIC Winnings from pari-mutuel wagers returned to the public.

NET WAGERED The Net Wagered column includes all common pool wagering accepted by Oklahoma organizational licenses on live and simulcast races.

OFF-TRACK WAGERING (OTW) Any organization licensee shall file with the Oklahoma Horse Racing Commission its plan to conduct pari-mutuel wagering at a facility or facilities located outside the organization licensee's racing enclosure.

OKLAHOMA BRED PROGRAM An accredited Oklahoma-Bred horse shall mean an Arabian, Appaloosa, Quarter, Paint, Pinto, Thoroughbred, and any other breed not otherwise specified in the Act, and which meets certain requirements.

ON-TRACK Refers to activity at the host track facility.

PAINT HORSE RACING The form of horse racing in which each participating horse is a Paint horse registered with the American Paint Horse Association or any successor organization and mounted by a Jockey.

PARI-MUTUEL A form of wagering on the outcome of horse races whereby wagers are placed into wagering pools; win, place, show, or other pools designating the finishing position of two or more horses in a race or races. When the outcome of the race or races has been declared official, wagers comprising each pool are distributed as winnings less the amounts retained as takeout: licensee, purses, host, etc.

(TERMS, HEADINGS, AND TITLES)

PARI-MUTUEL SYSTEM OF WAGERING The form of wagering on the outcome of horse races in which those who wager, purchase tickets of various denominations on a horse or horses.

PARI-MUTUEL TAX Taxes of wagered retained by the State of Oklahoma from pari-mutuel wagering.

PER CAPITA Per capita, total wagers divided by total attendance.

PINTO HORSE RACING The form of horse racing in which each participating horse is a Pinto horse registered with the Pinto Horse Association of American, Inc., or any successor organization and mounted by a Jockey.

PURSES Portion of the takeout retained by horsemen from pari-mutuel wagering as determined by Oklahoma Statutes.

QUARTER HORSE RACING The form of horse racing in which each participating horse is a Quarter Horse registered with the American Quarter Horse Association or any successor organization, mounted by a Jockey, and engaged in a race on the flat.

RACE DAY A day during which horse races are conducted at a sanctioned track.

RACE MEETING The entire period of time not to exceed twenty (20) calendar days separating any race days for which an organization license has been granted to a person by the Commission to hold horse racing where a pari-mutuel system of wagering is conducted.

(TERMS, HEADINGS, AND TITLES)

SIMULCAST Means audio-visual transmission of a race meeting to off-track betting systems for the purpose of accepting wagers on the results of horse racing events. This may include the transmission of pari-mutuel wagering odds, amounts wagered and the payoffs of such events, and other horse racing programming relating to the racehorses or participants.

SIMULCAST DAYS Day when the organization licensee is not conducting live racing, the licensee may accept wagers on the results of not more than six out-of-state full racing programs.

STATE AUDITOR FEE The State Auditor and Inspector receives one-tenth of one percent (1/10th of 1%) of total monies wagered at the racing enclosure on out-of-state simulcast races as well as OTW facilities on all races.

THOROUGHBRED HORSE RACING The form of horse racing in which each participating horse is a Thoroughbred horse registered with The Jockey Club or any successor organization, mounted by a Jockey, and engaged in races on the flat.

UNCLAIMED TICKETS Ticket must be cashed within sixty (60) days after its purchase. Any unclaimed proceeds will be deposited into the Oklahoma Breeding Development Fund Special Account on a calendar quarterly basis.

WIN, PLACE, SHOW (WPS) The total wagers under the pari-mutuel system on any horse in a particular race to finish first, second, or third.



OFFICE OF THE STATE AUDITOR AND INSPECTOR 2300 N. LINCOLN BOULEVARD, ROOM 100 OKLAHOMA CITY, OK 73105-4896

WWW.SAI.OK.GOV